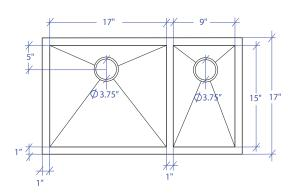
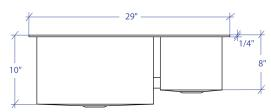
ATELIER MTD-502SB



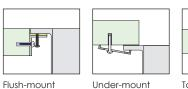
*Custom ADA compliant sinks are available





PROJECT INFORMATION					
Project					
Date	/	/	QTY		
Specifier					
Contact					
Note					

- FEATURES 16-gauge type 304 stainless steel TRI-MOUNT⁻⁻ installation system
- TECHNICAL INFORMATION External dimension: 29"L x17"Wx10"D Basin dimensions: Left: 17"Lx15"Wx10"D Right: 9"Lx15"Wx8"D Frame width: 1" Frame thickness: 1/4"
- FINISHES Satin Brushed stainless steel
- INSTALLATION OPTIONS
 Flush-mount
 Top-mount
 Under-mount
- MINIMUM CABINET SIZE (I.D.)
 Flush-mount 32"
 Top-mount 29"
 Under-mount 33"
- INDUSTRY'S ONLY STAINLESS STEEL SINK DESIGNED SPECIFICALLY TO BE FLUSH-MOUNTED
- U.S. PATENT NO. 9,988,799
- CANADIAN PATENT NO. 2579506
- TRI-MOUNT INSTALLATION





ACCESSORIES

Basin Grid



MCB-501BB

Cutting Board

MBG-051SB MTK-106AL Basin Grid Mounting Ki







Mounting Kit



