



# On Sale

## CLOUD COLLECTION

#### Design Wetstyle Design Lab





## **FEATURES**

Handcrafted in Montreal, Canada

Two back rest inclines: seated and reclined

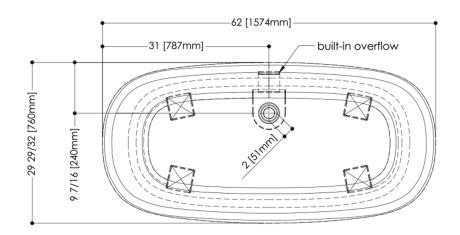
Integrated overflow

Soft toe touch drain

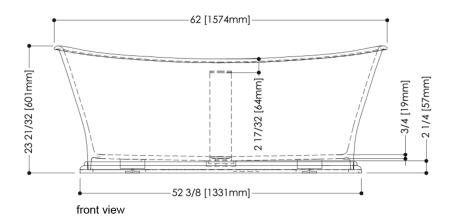
Plug & Bathe drain connection for quick install

# **TECHNICAL DETAILS**

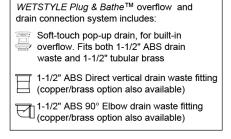
- Width: 29.88"
- Length: 62"
- Height: 22.875"
- Weight: 133 lbs / 60 kg

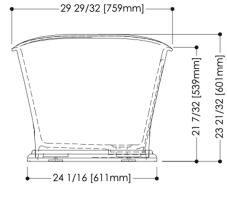


plan view







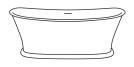


side view

WETSTYLE cannot be held responsible for any technical errors and reserves the right to make revisions without notice. Approximate measurement. The manufacturer accepts <sup>1</sup>/<sub>4</sub>" (6.35mm) variance.



## **AVAILABLE CONFIGURATIONS**



Freestanding

## **OPTIONS**

#### Model

• BCL01B - Freestanding

#### **Drain Overflow Trim Finish**

- Brushed Nickel Drain No Trim Overflow (#BNNT)
- Brushed Nickel Drain and Overflow (#BN)
- Matte Black Drain No Trim Overflow (#MBNT)
- Matte Black Drain and Overflow (#MB)
- Polished Chrome Drain No Trim Overflow (#PCNT)
- Polished Chrome Drain and Overflow (#PC)
- Satin Brass Drain No Trim Overflow (#SBNT)
- Satin Brass Drain and Overflow (#SB)

## **CODES/STANDARDS APPLICABLES**

#### WETMAR BiO Finish

- White Matte (#MA)
- White True High Gloss (#GA)

#### **Plumbing Connection**

- Copper/Brass Connection local code dependant (#COP)
- Standard ABS Connection

# FAUCET AREA RECOMMENDED

Wall-mounted or floor-mounted

IAPMO-ANSI Z124.1 IAPMO-ANSI Z124.3 CSA B 45.0 CSA B 45.4